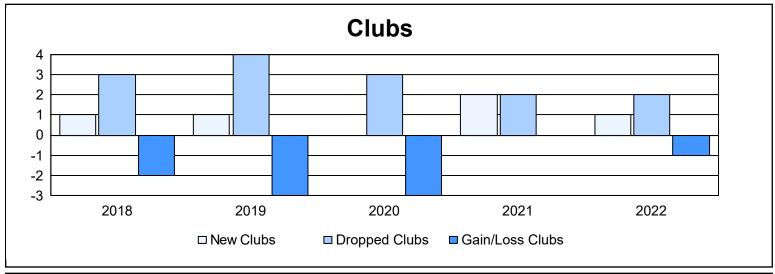
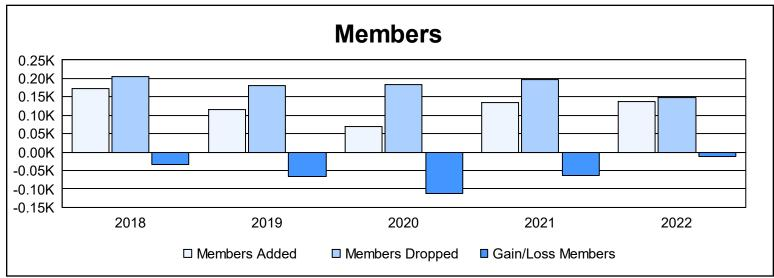
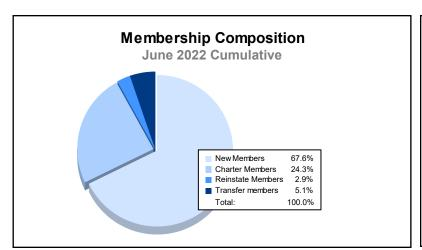
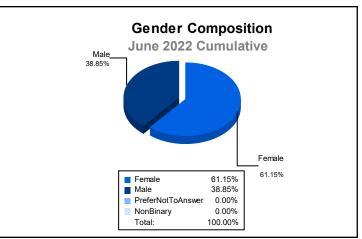
DISTRICT LC 1 As of June 2022 Cumulative

Year	New Clubs	Dropped Clubs	Gain/ Loss Clubs	New Members	Charter Members	Reinstate Members	Transfer Members	Total Member Added	Total Members Dropped	Gain/ Loss Members
2017-2018	1	3	-2	133	30	2	8	173	206	-33
2018-2019	1	4	-3	81	24	5	5	115	180	-65
2019-2020	0	3	-3	43	9	6	12	70	183	-113
2020-2021	2	2	0	51	71	8	4	134	198	-64
2021-2022	1	2	-1	92	33	4	7	136	149	-13
Average	1	3	-2	80	33	5	7	126	183	-58









MBR0065 Page 2 of 2 10/11/2022 7:46:51AM